### 25W WATERPROOF LED POWER SUPPLY SINGLE OUTPUT



CE

#### ■Features

- AC input: 100-240V
- Protection: short-circuit, overload, over voltage, over temperature
- 100% full-load aging test
- 300VAC surge for 5 seconds withstandable
- Working temperature up to 60<sup>°</sup>C
- 5G vibration tested
- High efficiency, long life span, and high reliability, low cost
- IP67 grade
- 2 years warranty

#### ■Application

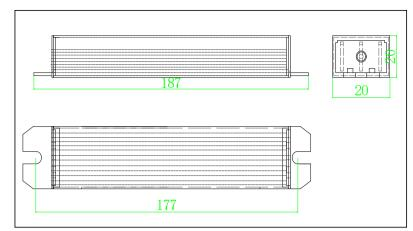
\*Industrial automation machinery

\*industrial control system

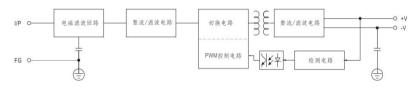
- \*LED lighting
- \*Mechanical and electrical equipment

ecifications			
	Product No.	WPS-25-12	WPS-25-24
Output	DC voltage	12V	24V
	Rated Current	2.08A	1.04A
	Current Range	0-2.08A	0-1.04A
	Rated Power	25W	25W
	Ripple and Noise(Max)Note.2	200mVp-p	240mVp-p
	Voltage adjustment	11.6-12.4v	23.3-24.4V
	Voltage Accuracy Note3	±3%	±3%
	Linear Adjustment Note4	±0.5%	±0.5%
	Load Adjustment Note5	±2%	1.50%
	Start and rise time	1000ms,30ms/230VAC 1000ms,30ms/110V	
	Hold time (Typ)	50ms/230VAC 10ms/115AC	
Input	Voltage range	100-240VAC	
	Frequency range	47-63HZ	
	Efficiency (Typ)	82%	83%
	AC current (Typ)	0.22A/90V 0.18A/220V	
	Surge current (Typ)	Cold Start: 65A/230VAC	
	Current leak	<2mA/240VAC	
Protection	Overload	Larger than 105% of capacity	
		restoration after abnormity removed	
		Overheat protection starts when temperature in transistor over 140°C	
	Overheat	Automatic restoration when temperature is back normal	
Environment	Working temp.	-20∼+60℃(Refer to the tenuation curve)	
	Working humidity	20∼90% RH, without condense	
	Storage temp & hmdty	-40∼+80℃	
	Temp. coefficient	±0.03%/℃ (0~50℃)	
	Vibration proof	10∼500HZ,5G 10min / cycle,X、Y、Z axes 60 min each	
Safety reg. & EMC (Note.6)	Safety regulation	GB195110.1-2004/IEC61347-1:2003 CE	
	Voltage proof	I/P-O:1.5KVAC I/P-FG:1.5KVAC O/P-FG:0.5KVAC	
	insulation resistance	I/P-O/P, I/P-FG,O/P-FG:100M Ohms/500VDC/25℃/70% RH	
	EMC irradiation		
	EMC disturbance proof	EN 61000-3-2:2006;	
	Dimensions	188*20*20(L*W*H)	
	Packing	0.22Kg	
Notes:	1. Unless specially indicated, all data are taken under 230VAC input, rated load and 25°C environment temp.		
	2.Ripple and noise: measured with a 12" double ripple cord connected in parallel with a 0.1µF and a 47 µF capacitor on		
	3. Accuracy: including preset errors, linear adjustment rate and load adjustment rate.		
	4.Linear adjustment: taken under rated load from low voltage to high voltage.		
	5.Load adjustment: taken under 0~100% of rated load.		
	6. Power supply is taken as part of the whole system, and needs to be confirmed with terminal instruments for EMC.		

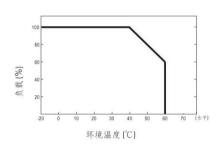
### ■Appearance

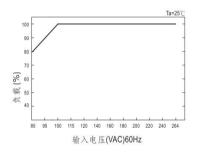


# ■Frame diagram



## ■Tenuation curve





■Static property curve